

Featured Video



Due to significant increases in order volumes, some orders may be delayed or on backorder. Order online to reserve. Expected to ship within 5 weeks.

## HM130MAX PORTABLE SAWMILL

The HM130MAX is a wide capacity sawmill for sawyers looking to mill popular live edge slabs. Featuring a 30" (76cm) diameter log capacity matched with a 30" (76cm) throat opening that produces stunning high-value live edge boards. The HM130MAX Anniversary Edition is loaded with new features like our RapidChange™ blade system, auto lube, an operation hour meter, wider cut capability and much more.









\$4,299.00



Build & Price







Flat Rate Shipping \$349.00

2 Year Warranty

Policy















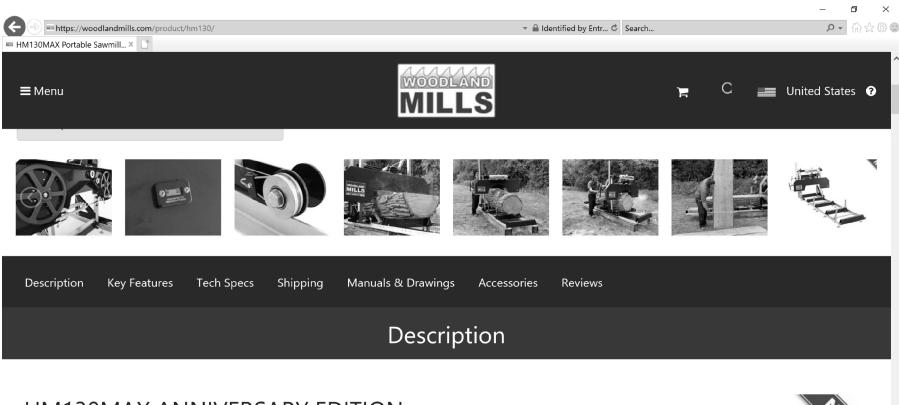









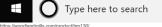




## HM130MAX ANNIVERSARY EDITION **SAWMILL**

Now you can produce beautiful wide live edge slabs for tabletops, counters, benches and more. The HM130MAX features a 30" (76cm) diameter log capacity matched with a 30" (76cm) throat opening allowing for sawyers to produce wider cuts. Get more horsepower with the included 14HP Kohler gas powered electric start engine. A heavy-duty 4 post head design with reinforced back beam supports





























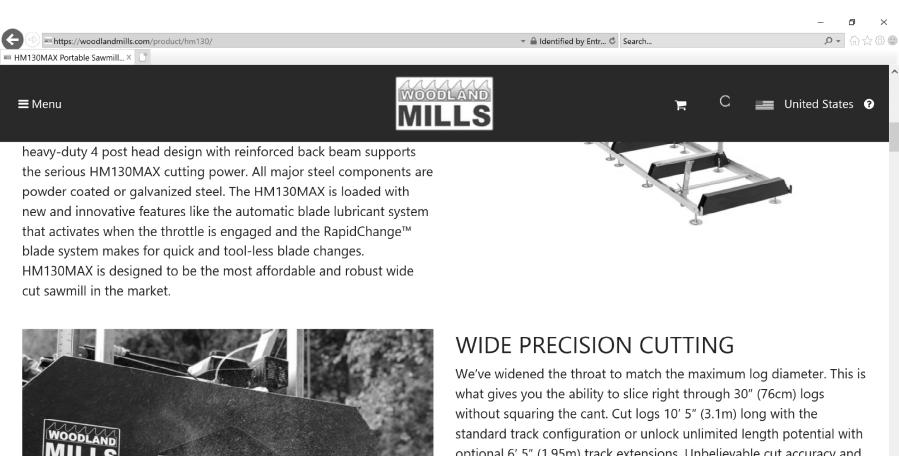












30" (76cm) Log Diameter

Type here to search

optional 6' 5" (1.95m) track extensions. Unbelievable cut accuracy and precision lets you cut veneers as thin as 1/16" (2mm). Cut within 1" (25mm) of the deck ensuring you maximize your usable board foot output.

