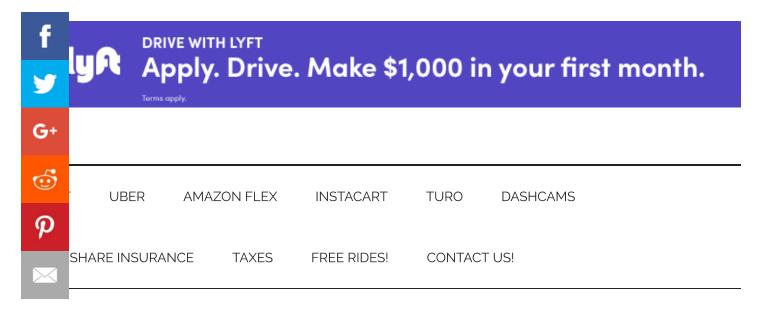


Shares

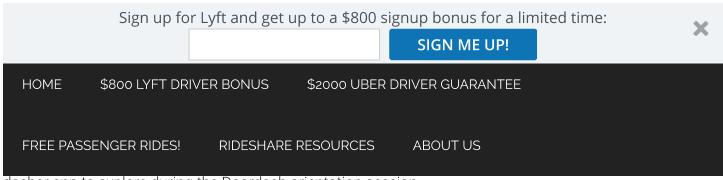


Home » DoorDash » How to Download the Doordash Dasher App

How to Download the Doordash Dasher App

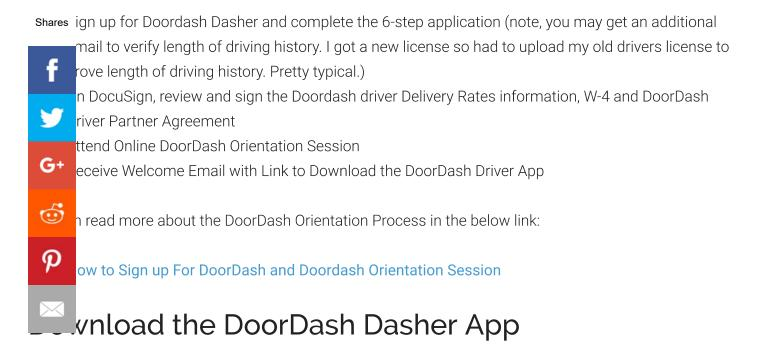
March 5, 2018 by Simon Kwok — Leave a Comment





dasher app to explore during the Doordash orientation session.

This is the workflow of the DoorDash Orientation Session:



Before you download the DoorDash Dasher App, you need to sign up to be a DoorDash dasher delivery driver. To start your application, you can use this link to start signing up for Doordash Dasher:

• Sign up to be a Doordash Dasher

You can read more about the DoorDash Dasher Onboarding Process in the below link:

How to Sign up For DoorDash Dasher and Doordash Orientation Session

The welcome email I received is below, with the link to download the DoorDash Dasher App. It also includes an emergency contact for Doordash Dasher Driver Care for urgent delivery issues:

" Simon, thank you for attending an DoorDash Driver onboarding session! You're officially ready to

	Sign up for l	_yft and get	up to a \$800 sig	gnup bonus for a lim	nited time:	×
НОМЕ	\$800 LYFT DRIV	ER BONUS	\$2000 UBER [DRIVER GUARANTEE		
FREE PAS	SENGER RIDES!	RIDESHAR	E RESOURCES	ABOUT US		

For iPhone (iOS) users, you can Download the DoorDash Driver App at this link. It is NOT available on the App Store.

1. Tap the URL link above.

Shares

2. Enter in your email to get the app sent you. Find the confirmation email and confirm your request for the Doordash Driver app.



- 3. Follow the instructions in the email to get the DoorDash Dasher app.
- 4. Go to the home screen
- 5. Tap Settings > General > Device Management
- G+
- 6. Tap Palo Alto Delivery Inc.
 - 7. Tap Trust "Palo Alto Delivery Inc."
- **©**
- 8. Tap Trust
- 9. Go to the home screen and look for the Dasher app-you're all set to dash!
- P

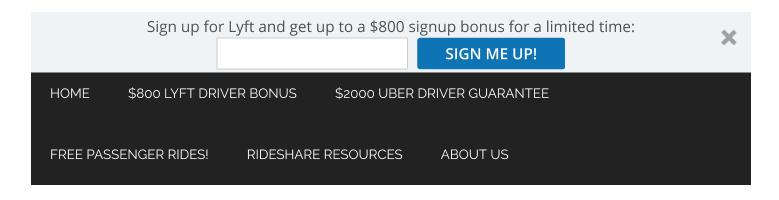
or <mark>Android</mark> users, you can you can <mark>Download the DoorDash Driver App at this link</mark>.



- 1. Tap the URL link above.
- 2. Enter in your email to get the app sent you. Find the confirmation email and confirm your request for the Doordash Driver app.
- 3. Follow the instructions in the email to get the DoorDash Dasher app.
- 4. Find the app.
- 5. Touch Install
- 6. Touch Accept
- 7. Touch Open
- 8. Go to the home screen and look for the Dasher app-you're all set to dash!

Have more questions about Uber or Lyft? Head on over to our Rideshare Driver Training Course! Driver Promotions

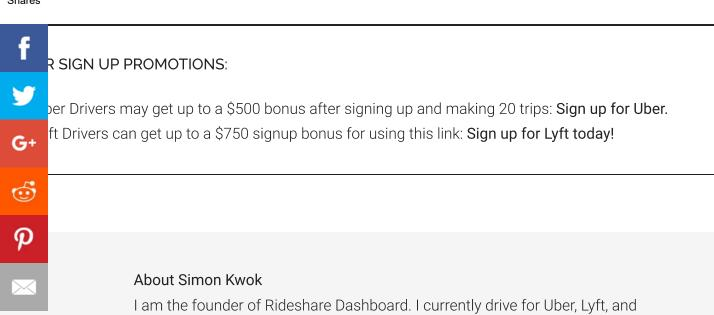
- New Uber Drivers will get up to a \$800 bonus after signing up: Sign up for Uber.
- New Lyft Drivers will get up to \$800 if you sign up here using this link.



Filed Under: Delivery, DoorDash

Tagged With: courier, dasher app, doordash, doordash app, doordash dasher, doordash dasher app, doordash driver, doordash driver app

Shares



I am the founder of Rideshare Dashboard. I currently drive for Uber, Lyft, and deliver for Amazon Flex, Postmates, Caviar, Doordash, Grubhub, and shop for

Instacart.