





\$359.99					
РЕАК	~				
WIDTH	~				
LENGTH	~				
HEIGHT	~				
GRADE	~				
COLOR	~				

ADD TO CART

 \heartsuit ADD TO WISHLIST

Pay as low as \$16.62 / MONTH

Overview

Specifications Reviews Q&A Accessories

Overview

ShelterCoat[™] shelters and garages are the ideal compact storage solution for ATV's, lawn and garden equipment, small tractors, patio furniture, pool supplies, tools and equipment and bulk storage. Choose from the largest selection of premium powdercoated steel frame, fabric shelters in the industry! With THOUSANDS of choices we have a shelter to custom fit any storage nee Live Chat



100% WATERPROOF	100% WATERPROOF	100% WATERPROOF
1-YEAR PRORATED	10-YEAR PRORATED	15-YEAR PRORATED
WARRANTY	WARRANTY	WARRANTY

Specifications

specifications	
ѕки	Please configure
Style	-
Width	-
Length	-
Height	-
Material	-
Color	-
Assembly Manual	-
Door Type	-
Included Items	-
Size	-
Rib Tubing Diameter	-
Total Storage Area	-
Total Storage Volume	-
Assembly Required	-
Assembled Exterior Dimensions Width	-

SHELTERLOGIC	SHELTERTECH	ARROW STORAGE	RIO BRANDS	QUIK SHADE	SOJAG		
					USA	ACCOUNT	CONTACT US
SHELTER							
GROUP S	TORE						Q 🛱
			Dime	ensions Width			

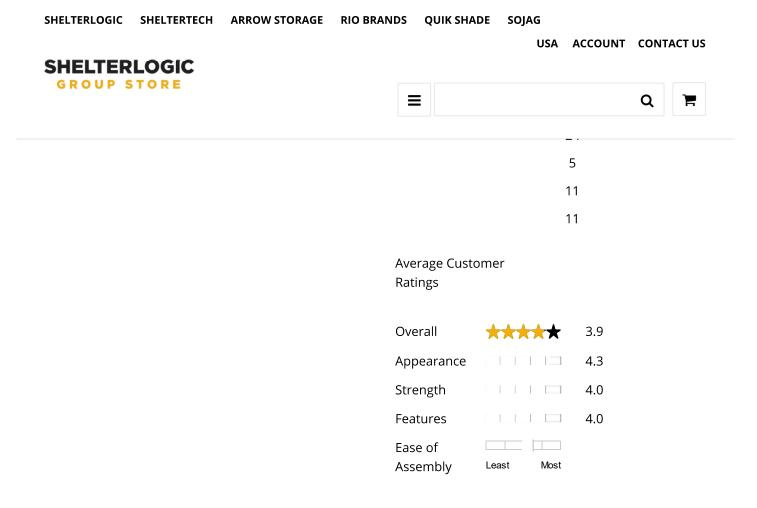
Dimensions Width	
Assembled Interior Dimensions Depth	-
Assembled Interior Dimensions Height	-
Door Opening Width Top	-
Door / Entrance Width Bottom	-
Door / Entrance Height Outside	-
Door / Entrance Height Center	-
Wall Height	-
Peak Height	-
Warranty	-
Wind Speed Rating	-
Waterproof	-
Snow Load Rating	-
Water-Resistant	-
Reviews	

Reviews



REVIEWS

WRITE A REVIEW



Most Helpful Favorable Review

toomanytoys · 3 years ago 22 X 32 Shelter Coat Peak

We got this shed 2 years ago .I waited to right this review to see how it would survive up here .We ... Show Full Review

121 of 129 people found this helpful

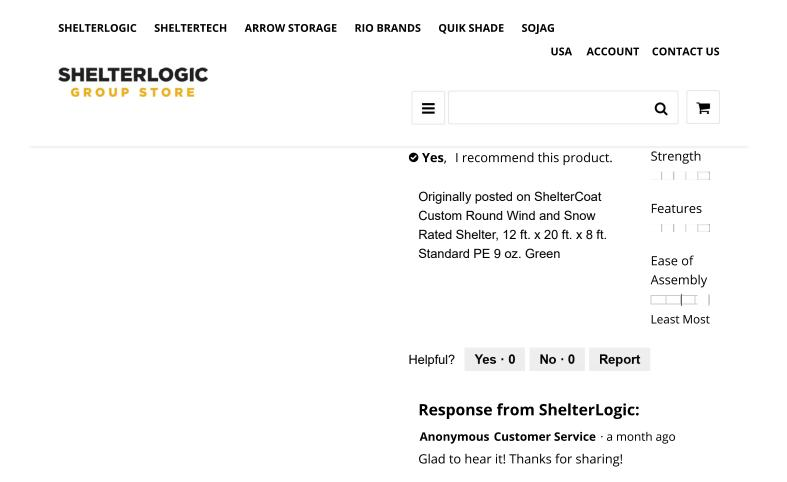
See more 4 and 5 star reviews

Most Helpful Critical Review

Lawr · 3 years ago Material has no life span.

When first setup very happy, then the performance issue came to light. I do not live in high wind no... Show Full Review

SHELTERLOGIC	SHELTERTECH	ARROW STORAGE	RIO BRAI	NDS QUII	K SHADE	SOJAG USA	ACCOUNT	CONT	ract us
SHELTER GROUP S								Q	F
				Sort by: H	Highest to	Lowest R	ating 🔻	Ξ	
					ht Serv		2 days ago		
						vas great. r questior			arance
				🛛 Yes, 🗏	recomme	nd this pr	oduct.	Strer	ngth
								Featu	Jres
								Ease Asse Least	
				Helpful?	Yes · 1	No · 0	Report		
				★★★★ Garage		Γ · 22 days	ago		
				Shelterlo	gic honor y receivec	ed the wa l the phote	-		
				🛛 Yes, 🛛	recomme	nd this pr	oduct.	Strer	ngth
								Featu	Jres
								Ease Asse	mbly
				Helpful?	Yes · 1	No · 0	Report		Most



★★★★★ Thomas Risher · 2 months ago
Portable shed large enough to park a car in.

Great Product, if something is not correct, they go out of their way to make it right. Good company to work with.

Originally posted on ShelterCoat Custom Round Wind and Snow Rated Shelter, 10 ft. x 20 ft. x 8 ft. Heavy Duty PVC 14.5 oz. Gray

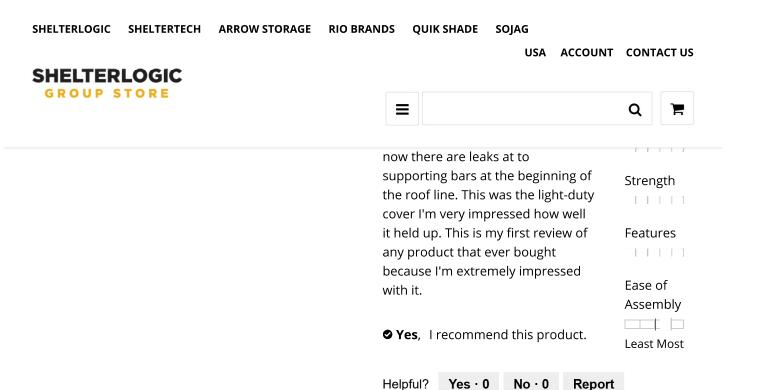
Helpful? Yes · 1 No · 0 Report

SHELTERLOGIC SHELTERTECH	ARROW STORAGE	RIO BRANDS QUIK SHADE SOJAG USA ACCOUNT CONTACT US
		≡ Q F
		also purchased two ten foot wide garages. The extra two feet allows for more "wiggle room" insideStrengthfor more "wiggle room" insideIIIIIwhile getting in and out of the car.FeaturesOur situation may be different than most. We lost our house in a fire in
		Yes , I recommend this product.
		Originally posted on ShelterCoat Custom Round Wind and Snow Rated Shelter, 12 ft. x 20 ft. x 8 ft. Heavy Duty PVC 14.5 oz. Tan

Helpful? Yes · 2 No · 0 Report

Response from ShelterLogic:

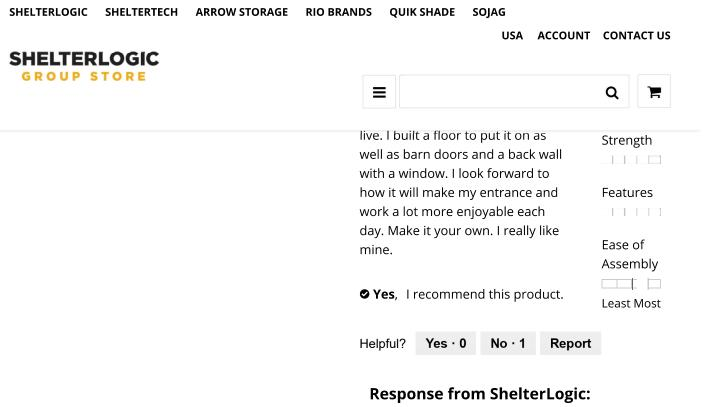
Anonymous Customer Service · 3 months ago We're happy you're happy! Thank you for taking the time to share your thoughts and for choosing Shelterlogic!



Response from ShelterLogic:

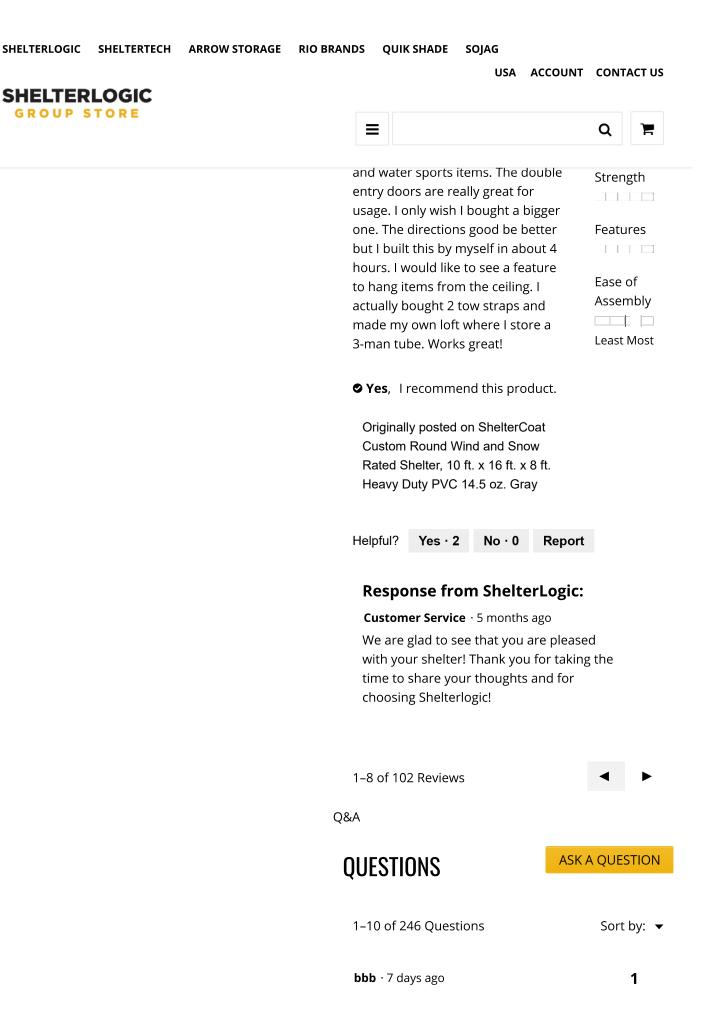
Anonymous Customer Service · 3 months ago We're happy you're happy! Glad to see your

cover exceeded your expectations! Please start a live chat or give us a call so we may assist you in getting a replacement cover. We are available 7 days a week at 1-800-932-9344.



Anonymous Customer Service · 3 months ago

We are glad to see that you are pleased with your shelter! Thank you for taking the time to share your thoughts and for choosing Shelterlogic!

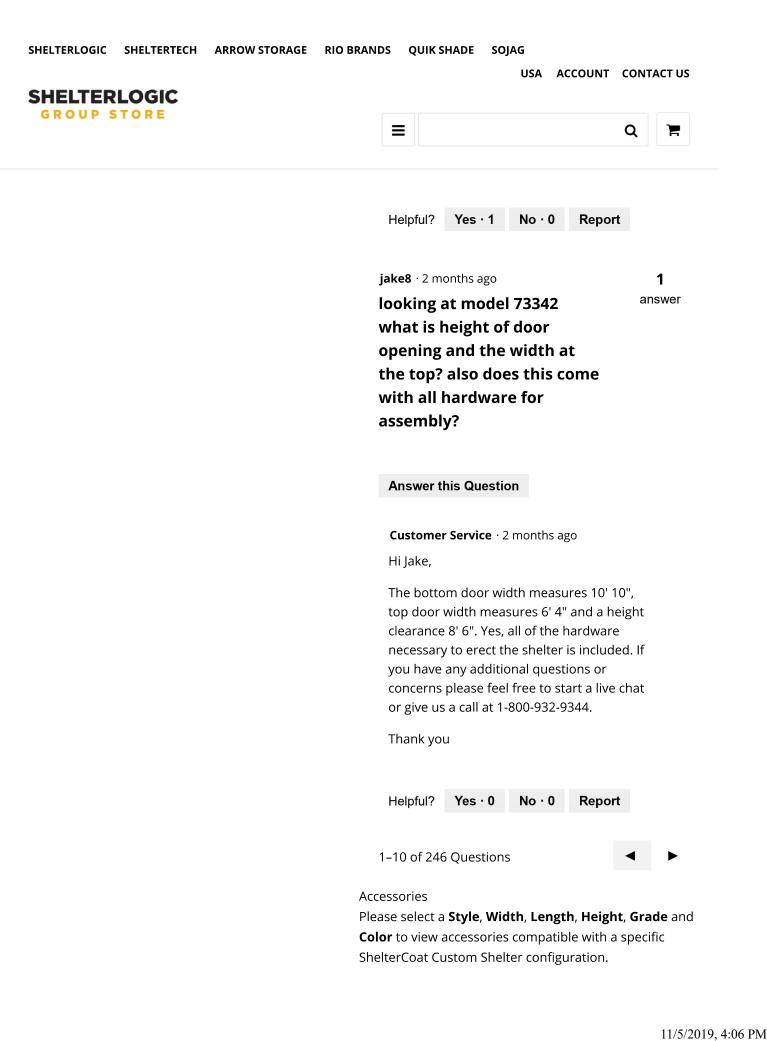


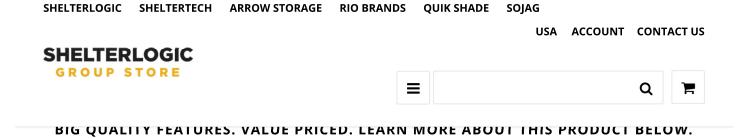
SHELTERLOGIC	SHELTERTECH	ARROW STORAGE	RIO BRAND	S QUIK SH	IADE SOJ			
SHELTER	LOGIC					USA ACC	COUNT CON	NTACT US
GROUP S	TORE						Q	F
				Customer	Service · 5	days ago		
				Hello,				
				Unfortuna size of the	tely, we do shelter yo e overall d	the size you o not have a ou have buil limensions a ure.	access to th t. Please	
				Thanks in a	advance			
				Helpful?	Yes · O	No · 0	Report	
			C	T_Yankee ·	11 days ag	30		1
				low wou		asten to	;	answer
			V	vood tim	bers?			
				Answer th	is Questic	on		
				Customer	Service · 8	days ago		
				Hello,				
				drilled hole to wood tii have any a	es which ca mbers with additional o start a liv	e foot plates an be ancho h wood lags questions o re chat or ca	ored down s. If you r concerns	
				Helpful?	Yes · 0	No · 0	Report	
			J	bolt · 17 day	ys ago			1
						door on	uie	answer
						a box tou		
			t	ne grour	1a, so yo	ou have r	10	

SHELTERLOGIC	SHELTERTECH	ARROW STORAGE	RIO BRANDS QUIK	SHADE SOJAG USA	ACCOUNT CO	NTACT US
SHELTER						
GROUP S	TORE				Q	7
			Hello,			
			the grou	r may be a couple of nd. To discuss in mc tart a live chat or giv 82-9344.	ore detail feel	2
			Thank yo)u		
			Helpful?	Yes · 0 No · 0	Report	
			Jpl369 · 24	days ago		1
				the width at th	e top	answer
				oor on model ? 30" doesn't see	em	
			right.			
			Round W	/ posted on ShelterCo /ind and Snow Rated ft. Standard PE 9 oz.	Shelter, 8 ft. x	:
			Answer	this Question		
				er Service · 20 days ag	ŝo	
			Hello,			
				door width measure	52'0".	
			Hope tha			
			Helpful?	Yes · 0 No · 2	Report	
			Ginger · a	month ago		1
			How do	l customize?		answer

HELTERLOGIC ROUP STORE	E Q F
	FOR CUSTOM STRUCTURES give us a call at
	1-800-932-9344.
	Thank you
	Helpful? Yes · 0 No · 0 Report
	Victori · a month ago 1
	Is the hardware to secure to answer
	the ground included in all
	models?
	Answer this Question
	Customer Service · a month ago
	The four anchors in this kit are temporary anchors and we recommend you purchase more permanent anchors designed for your surface type. We do offer various types of anchors for different types of soils. For more details please visit the link below or give us a call at 1-800-932-9344.
	https://www.shelterlogic.com/wp-content /uploads/anchor_guide.pdf
	Thank you
	Helpful? Yes · 0 No · 0 Report
	Harley14 · a month ago 1
	I would like to put it on answer
	asphalt drive. How is it

HELTERLOGIC SHELTERTECH ARROW STORAG	E RIO BRANDS QUIK SHADE SOJAG
HELTERLOGIC	USA ACCOUNT CONTACT US
GROUP STORE	E Q F
	asphait in order to insert Earth Anchors and
	then fill it in. Depending on your terrain you can use our Earth Augers or our Easy Hook
	Anchors. To discuss your options in more
	detail feel free to start a live chat or give us a call at 1-800-932-9344.
	Thank you
	Helpful? Yes · 1 No · 0 Report
	Gooch · a month ago 1
	What is the width at the top answer
	of model 77503
	Answer this Question
	Customer Service · a month ago
	Hello,
	The top door width measures 4' 3".
	Hope that helps!
	Helpful? Yes · 0 No · 0 Report
	Turk 2 · a month ago 1
	Can I buy just the fabric answer
	cover?
	Answer this Question
	Customer Service · a month ago
	Hello,





Frame constructed of heavy duty steel

Premium powder coat finish protects frame from corrosion and rust

Ripstop tough advanced engineered polyethylene fabric cover is UV treated inside, outside, and in between. Heat welded seams, not stitched, are 100% waterproof.

ShelterLock stabilizers at every rib connection for rock-solid strength and stability

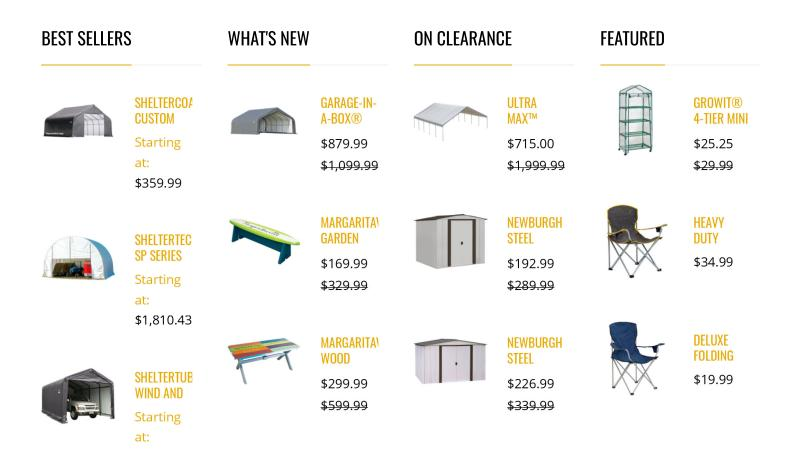
Ratchet Tite tension system and Easy-Slide cross rails keep the cover smooth and taut

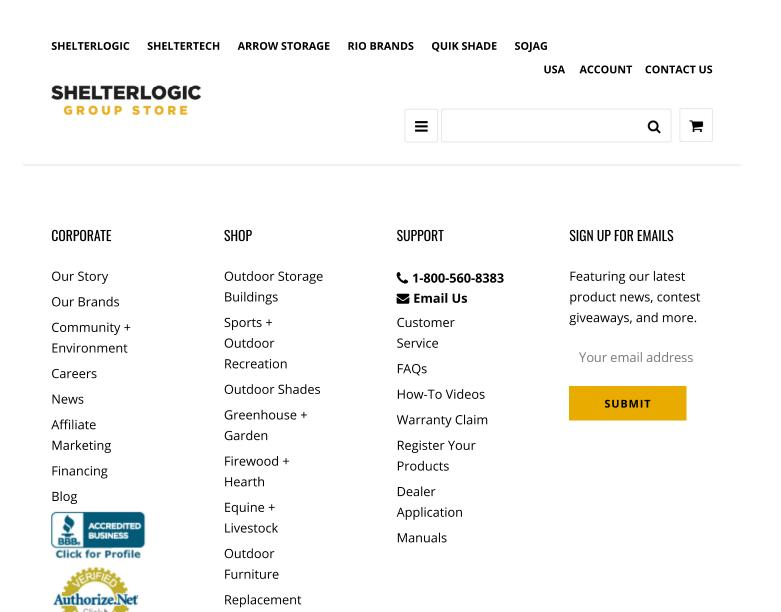
Bolt-together hardware at every connection point ensures maximum strength and durability

Universal steel foot plates for easy and solid connection to ground anchors, cement, or pony walls

Manufacturer recommends one anchor per leg - see included Anchor Guide for more information.

MAY WE SUGGEST





Copyright © 2018 ShelterLogic Corp. All rights reserved. Terms & Conditions | Privacy Policy

Covers

Accessories Factory Outlet

Credit Card Processing

ВАСК ТО ТОР